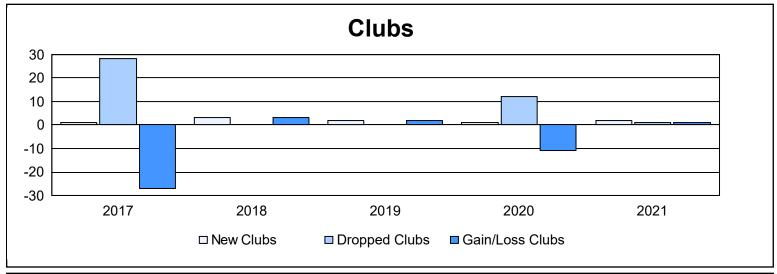
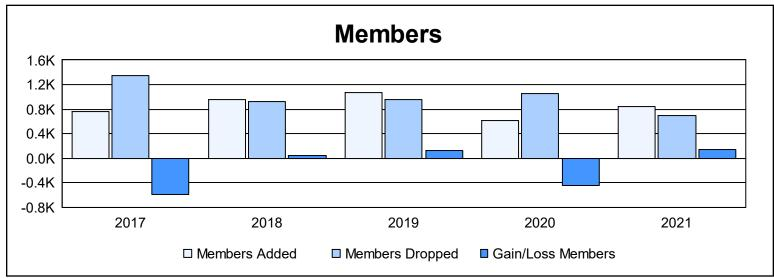
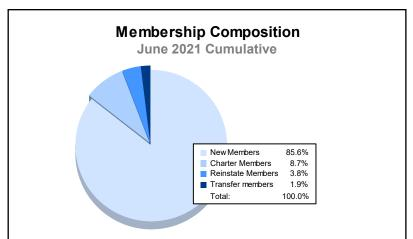
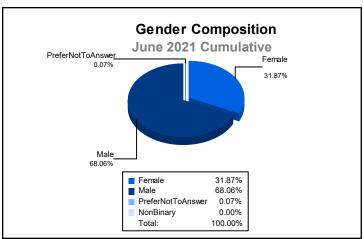
District 300 G2 As of June 2021 Cumulative

Year	New Clubs	Dropped Clubs	Gain/ Loss Clubs	New Members	Charter Members	Reinstate Members	Transfer Members	Total Member Added	Total Members Dropped	Gain/ Loss Members
2016-2017	1	28	-27	639	57	49	16	761	1,350	-589
2017-2018	3	0	3	815	113	16	18	962	918	44
2018-2019	2	0	2	935	89	28	20	1,072	952	120
2019-2020	1	12	-11	512	40	38	23	613	1,057	-444
2020-2021	2	1	1	721	73	32	16	842	702	140
Average	2	8	-6	724	74	33	19	850	996	-146









MBR0065 Page 2 of 2 11/15/2021 2:33:02AM